




#### For iOS



# \INDEX /

What's in the set

APN (Access Point Name)

Settings

APN Settings



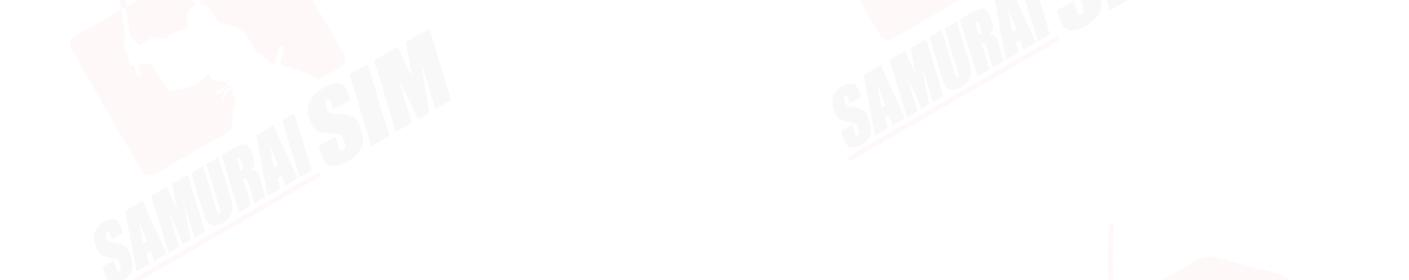
05

03

03

04

### Inquiries



## **WHAT'S IN THE SET /**





# \APN (Access Point Name) /

APN (Access Point Name) It's a setting on mobile devices that allows the device to connect to a specific mobile network's data service. Each network operator has its own APN settings.

Country	APN& APN Name	Username	Password	Authen- tication
Japan (Softbank)	plus.4g	plus	<b>4</b> g	-
Japan (IIJ Mio)	vmobile.jp	-	-	-
Taiwan	internet	_	_	-
South Korea	internet	-	_	-
Philippines	mobiledata	-	-	-
Asia 6	internet	-		-
Europe 33	drei.at	-		-

#### China/Hong Kong/Macau

#### internet





# **\SETTINGS** /

#### Step 1

Upon arrival in the destination country, please insert the SIM card into your phone.

### Step 2

Please wait just a moment for your phone to connect to the network signal. The date your phone connects to the network will be counted as the first day of usage.

#### Step 3

After that, please follow these steps to turn on data roaming:



# Go to Settings and tap on "Cellular"

Cellular Cellular	r
Cellular Data	Primary >
Personal Hotspot	On >
Turn off cellular data to restrict all o email, web browsing, and push noti	
Default Voice Line	Primary >
CELLULAR PLANS	
Primary	On >
Used as "Travel" +886 976-844-729	Off >
Used as "Primary" +66 6-4757-5665	No SIM
Used as "Primary"	No SIM
Used as "Primary" +66 83-687-7284	No SIM
Used as "Primary"	No SIM

Cellular 中華電信	5
Cellular Plan Label	Primary >
Turn On This Line	
中華電信	
Network Selection	>
My Number	2
Wi-Fi Calling	Off >
Calls on Other Devices	When Nearby >
Voice & Data	4G >
Cellular Data Network	21
Data Roaming	
Carrier Services	>
SIM PIN	>
SIM Applications	2

2 Tap on "Primary"

#### Turn on "Data Roaming" Then Enjoy!

If it still doesn't work, please do the APN Settings.


04

# **\APN SETTINGS /**

For iOS version 10 or later, APN settings will be automatically configured. If you are unable to connect to the internet or wish to use Hotspot sharing, please manually set the APN by following the steps below.

12:4	57 8 8 8 8	
Se	ttings	
B	Bangkok Samurai Apple ID, iCloud, Media & Purchases	200
Ð	Airplane Mode	9
<b></b>	Wi-Fi Not Connected	>
*	Bluetooth On	>
((13)	Cellular	5
୍ବ	Personal Hotspot	2
6	Notifications	>
<b>4</b> 0)	Sounds & Haptics	>
C	Do Not Disturb	>
Z	Screen Time	2
0	General	2

Settings Cellular	
Cellular Data	Primary >
Personal Hotspot	On >
Turn off cellular data to restrict all da email, web browsing, and push notifi	
Default Voice Line	Primary >
CELLULAR PLANS	
Primary	On >
Used as "Travel"	Off
+886 976-844-729	OII 7
Used as "Primary"	
+66 6-4757-5665	No SIM
Used as "Primary"	No SIM
Used as "Primary"	No CitA
	No SIM



Used as "Primary"

No SIM

# Go to Settings and tap on "Cellular"

Tapon	"Primary
-------	----------

Cellular 中華電信	i i
Cellular Plan Label	Primary >
Turn On This Line	
中華電信	
Network Selection	>
My Number	3
Wi-Fi Calling	Off >
Calls on Other Devices	When Nearby >
Voice & Data	4G >
Cellular Data Network	2
Data Roaming	
Carrier Services	>
SIM PIN	>
SIM Applications	2
Low Data Mode	


	Cellular Data
CELLULA	R DATA
APN	Your APN Here
Userna	me
Passwo	rd
MMS 🗲	
APN	Your APN Here
Userna	me
Passwo	rd
PERSONA	
APN	Your APN Here
Userna	me
Passwo	rd
	ettings



## \INQUIRIES/



Inquiries via LINE Every day from 9:00 - 23:00 Japanese support: not available on weekends and holidays.







Tel: 02-491-0000, 094-794-77<mark>22 (BKK a</mark>irport)

- ڬ email: info@bs-mobile.jp
- Facebook: Samurai WiFi (@bs.mobile.thai)

